

# South Eveleigh Community Rooftop Garden (SECRG) Methods

## **Research Fellows:**

Linda Corkery, FAILA, RLA, ASLA (Intl) Professor, Landscape Architecture, UNSW Built Environment University of New South Wales

Sara Padgett Kjaersgaard, PhD, BLArch (hons), FAILA, RLA Lecturer, Landscape Architecture, UNSW Built Environment University of New South Wales

#### **Research Assistant:**

Lisa Thomson, BLArch (hons) MPhil Candidate University of New South Wales

#### Firm Liaisons:

Clarence Slockee (former co-founder of Yerrabingin Pty Ltd) Director Jiwah Pty Ltd

Matt McKay Project Support Jiwah Pty Ltd

This investigation was conducted as part of the Landscape Architecture Foundation's 2020 *Case Study Investigation* (CSI) program. CSI matches faculty-student research teams with design practitioners to document the benefits of exemplary high-performing landscape projects. Teams develop methods to quantify environmental, social, and economic benefits and produce Case Study Briefs for LAF's *Landscape Performance Series*.

The full case study can be found at: https://landscapeperformance.org/case-studybriefs/south-eveleigh-rooftop

To cite:

Corkery, Linda, Sara Padgett Kjaersgaard, and Lisa Thomson. "South Eveleigh Community Rooftop Garden Methods." Landscape Performance Series. Landscape Architecture Foundation, 2020. https://doi.org/10.31353/cs1681

# Acknowledgements

We acknowledge the Gadigal people of the Eora nation as the traditional custodians of the unceded land where the South Eveleigh Community Rooftop Garden is located. We acknowledge Elders past and present for their contribution and knowledge of this land.

This case study was undertaken in collaboration with Indigenous practice partner Jiwah. One of the core principles that have underpinned the development and collaboration of this case study is the concept of 'give back'. Give back is a core principle of Aboriginal and Torres Strait Islander cultures. Our research partners are committed to sharing the knowledge that was shared with them, with other Indigenous and non-Indigenous people. Our partners see themselves as custodians of this knowledge for a short period of time. They have an obligation to share their knowledge to ensure other Indigenous people learn from their knowledge and that this knowledge is not lost. The principle of 'give back' recognizes that Indigenous Knowledge does not belong to an individual, because knowledge has been derived and accumulated from the knowledge of others.

We recognize and respect the ethical and moral responsibility we have when collaborating cross culturally with our Indigenous partners and acknowledge and respect their right to self-determination. We have been guided by their ways of sharing knowledge with us, and we support the way they choose to share the results of the case study with others.

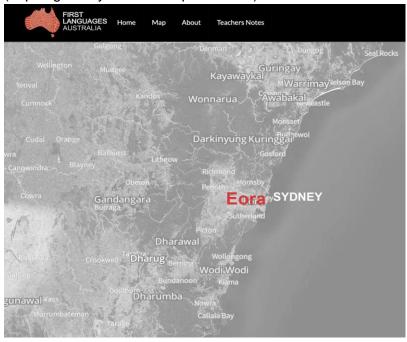
We gratefully acknowledge the input and support of our research partner and team from Jiwah: Clarence Slockee, Matt McKay, Kyle Leonard, and Lyle Hunt.

We are grateful to William Walker, Project Director Mirvac, South Eveleigh Precinct, for his early support of the project and facilitation of contacts within the precinct to assist us with our research. Also to Hisham Alameddine from Junglefy for his insights into the construction and design of the rooftop.

# Context

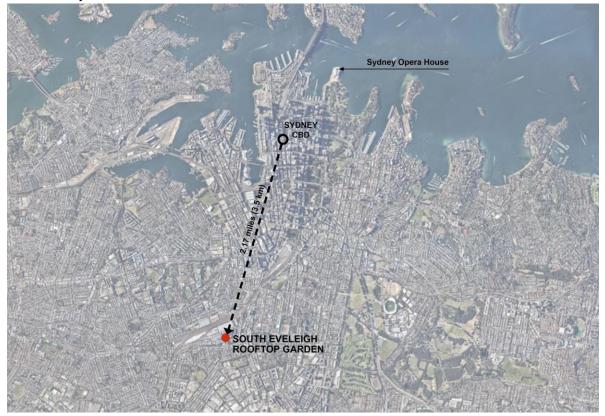
# Context: Indigenous Nation

The site is situated on Gadigal land of the Eora nation. (https://gambay.com.au/map/Eora/554)



# Context: City

South Eveleigh is situated 2.17 miles (3.5 km) from Sydney Central Business District (CBD), an inner city, urban environment.



# **Context: Neighborhood**

South Eveleigh Community Rooftop Garden (SECRG) is part of the Australian Technology Park development in the industrial heritage areas of South Eveleigh, adjacent to the residential suburb of Redfern.



# **Context: Street**

The garden is located on the rooftop of a four-story community building in the South Eveleigh Precinct. The rooftop sits adjacent to canopy trees in Eveleigh Green park. The rooftop offers a visual amenity and passive recreation for office workers in the surrounding office buildings. The rooftop has a large bank of solar panels on its southern side.



# Research Strategy/Overview

The LAF *Case Study Investigation* program requires an evaluation of economic, environmental, and social benefits. However, a large component driving the developer's brief for the SECRG was the focus on social sustainability. While there are many possible environmental and economic benefits to measure for this project, such as thermal control and subsequent heating and cooling energy use reductions for the building, as well as stormwater management, the research team resolved these were intrinsic to any green roof rather than specific to this project's goals. Furthermore, there is a wide range and established literature and data on these aspects of green roofs readily available. The research team wanted to identify how an Indigenous-designed, operated, and maintained space delivers, and even expands upon, LAF's performance benefits.

The secondary sources shared by our research partner Jiwah, as well as the developer, project manager, and landscape construction firm clearly demonstrated an opportunity for the academic team to assess the social performance of the project. Primary observation data was collected to determine the environmental performance related to species richness and diversity. While content analysis of social media and segmentation of qualitative data from a survey were useful in measuring the broader impact and interest generated by the project, what was of most value were the many meetings we had with the Indigenous operators that allowed trust and confidence to develop and, subsequently, facilitated the sharing of cultural knowledge.

While the academic team had planned to conduct in-depth surveys with visitors to the rooftop garden in 2020, the restrictions associated with the COVID-19 pandemic, including limitations on public activity and physical distancing requirements, resulted in the closure of the rooftop in March 2020. This impacted our ability to conduct these within the timeframe. We decided to distribute the survey electronically which resulted in low levels of response.

# **Environmental Benefits**

Increases pollinator insect species richness on the previously bare rooftop, with a total of 131 pollinators representing at least 13 pollinator species observed over 3 days in spring 2020. The pollinator trellis feature attracted 36% of the pollinator insects observed (and had the highest vegetation volume at 54%). There was a 116% increase (from 30 to 65) in the number of native plant species from initial planting to 2 years after construction.

# **Background:**

The findings of Threlfall et al., (2017) determined that increasing the native planting volume in urban green spaces can improve biodiversity outcomes. In their 2017 study, they found a 30–120% higher occupancy for bats, native birds, beetles and bugs when there was an increase in native plant understory volumes from 10% to 30%. Their study also determined a 10–140% higher occupancy across all native taxa when the proportion of native to non-native vegetation increased from 10% to 30%. For this study, the proportion of native to non-native vegetation is not relevant because the rooftop garden consists of 100% native vegetation.

Threlfall et al., (2017) demonstrated that at the city-wide level, any increase in native vegetation can have a positive influence on species richness. Furthermore, the diversity of native plant forms and floral abundance (volume) were the highest-ranking predictors of pollinator species richness. Their study concludes that even small scale, urban green spaces with complex native vegetation, such as green roofs, provide the opportunity to create native biodiversity in cities and potentially influence the composition of urban food webs.

In accordance with Indigenous Knowledge sharing protocols, we agreed not to publish the full planting list and undertake methods that revealed the diversity of planting types. Instead we used flora abundance as our indicator of the benefit.

# Method:

We used the AutoCAD drawing (.dwg) of the garden's site plan to draw a polygon around the edge of the rooftop to determine the total area of the rooftop (6028 sq ft) and the planted garden (4219 sq ft) (see Figure 8).

We used the method developed by Threlfall et al., (2017) to determine the flora abundance (vegetation volume) of the rooftop garden. In order to determine vegetation volume, we overlaid the rooftop garden with a virtual grid. The grid consisted of eight (8), parallel transect lines, located 16.4 feet apart, set out in an east to west direction. While Threlfall et al.,'s method plotted intervals at 3.28 feet, we plotted 6.56 feet along each transect line, beginning with the eastern side of the garden due to the relatively small size of the garden. Seven (7) grid intervals were located along each transect. The area surveyed for each grid point was 8.50 sq feet in size.

We needed to be able to clearly identify each grid point so we could ensure a precision with the location of vegetation volume, and the corresponding reference for the pollinator counts to be taken during the Australian springtime. We allocated a color to each of the transect lines (orange, red, purple, blue, green, yellow, orange, red) beginning with the most northern transect. We placed the corresponding colored popsicle stick into the rooftop growing medium, at 6.56 feet intervals along each transect. We then allocated a number to each grid location and wrote this onto the popsicle stick. In total, we had 56 grid locations, identifiable by their colored popsicle stick and number (see Figure 1 and 2).

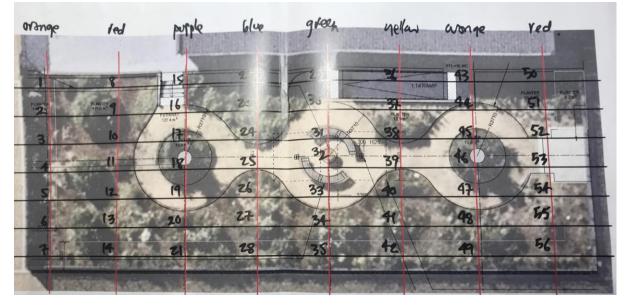


Figure 1: Location of transects and grid points on the rooftop

Figure 2: Research Assistant Lisa Thomson plotting transects and grid points on the rooftop garden



Figure 3: Research Assistant Lisa Thomson determining the vegetation height of a grid point on the rooftop garden.



We calculated the vegetation volume for each of the 56 grid points on the rooftop. We did this by recording the vegetation intercepting a vertical pole at each grid point (see Figure 3). The following vegetation height intervals were used 0.0-0.66ft (0.0-0.2m); 0.66-1.64ft (0.2-0.5m); 1.64-3.28ft (0.5-1.0m); 3.28-6.56ft (1.0-2.0m); and >6.56ft (>2m) (Threlfall et al., 2017 pp.1875-1876). We used the center of each grid point to plot a 1.64 foot radius, and determine the circular area around the grid point. This circular area was used to calculate the vegetation volume for each grid point. We determined the number of species intersecting with each height interval on the pole for each of the 56 grid points (see Figure 3). Finally, we were able to calculate a summation value for each vegetation interval, and therefore determine the total vegetation volume of native species for each height interval on the height interval on the pole for each vegetation interval, and therefore determine the total vegetation volume of native species for each height interval on the rooftop garden. Understanding the total vegetation volume allowed us to determine the height interval that best supported pollinators and select grid point locations for pollinator studies (see Appendix 1, Tables 1 to 8).

We chose seven (7) of the 56 grid point locations to observe for our pollinator studies. (See Figure 4) These seven grid points were chosen to be representative of all the areas of the garden. Between them, they had varying native planting species numbers and types. The seven grid points also had variations in vegetation volume determined through the grid plot method above. One of the grid points, number 46, is located at the center of a pollinator trellis - a landscape feature of the rooftop garden designed specifically to attract pollinators. Some of the seven grid points were located close to pathways, others were surrounded by a range of other native vegetation types. Each of the grid points chosen had varying degrees of native vegetation volume (see Figure 5). The selected grid points were numbers 1, 20, 23, 26, 41, 43 and 46.

Figure 4: Location of pollinator observation sites in accordance with grid points on the rooftop

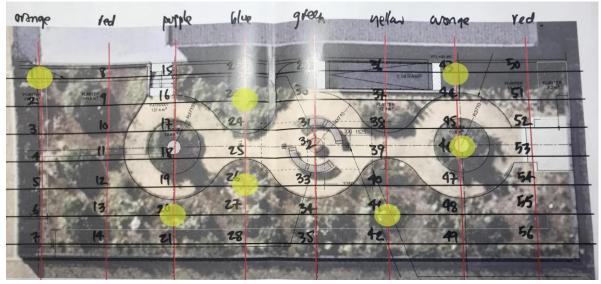
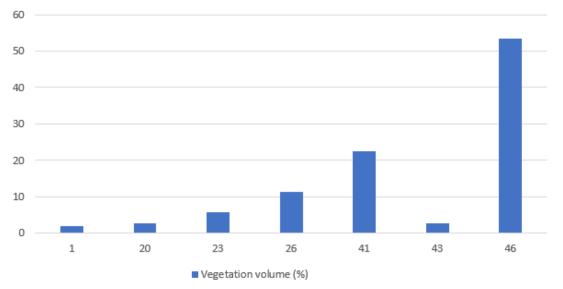


Figure 5: Vegetation volume (VvegHx) of selected grid points for insect pollinator studies



We hypothesized that we would find similar results to Threlfall et al. (2017), with the areas of the rooftop exhibiting denser vegetation volume displaying higher pollinator activity (Figure 9). In accordance with Indigenous Knowledge sharing protocols outlined to us by our research partner, we have chosen not to share the full species list used in the rooftop garden. This is because Indigenous Knowledge sharing in Australia occurs orally, with the right to access knowledge occurring over time once trust is built with non-Indigenous participants. Access to knowledge encourages people to participate in Indigenous education workshops, which we have confirmed as a social benefit in this study.

We used the Wild Pollinator Count (Figure 6) (see <u>www.wildpollinator.com</u>) method as this is a well-documented, easy to use, and replicable method undertaken annually during the Australian springtime (September through to November). This means the method can be repeated year-to-year outside of the LAF CSI period and contribute to a larger database of pollinator studies for the rooftop.

We chose warm, calm (not windy), sunny days during the Australian spring to undertake the pollinator count (see Figure 9). In total, we observed pollinator counts on three days in 2020, September 7, September 21 and October 2. The date, time and weather conditions were recorded on the tally sheet for each of the seven grid points. We identified, documented and photographed the plant species at each grid point. Each pollinator count was carried out over a 10-minute period. We watched the flower/s continuously for 10 minutes and recorded the total number of pollinator species (n) and diversity of pollinator species types (see Figure 7) that visited the flowers and moved around the stamen or pistil. We identified the predominant species type (i.e. wasp, bee, butterfly, beetle), and any descriptions of the observed pollinator to help us differentiate between different species. We were able to identify *at least* 13 different pollinator species.

# Figure 6: Image of the Wild Pollinator Count Tally Sheet

(Source: https://wildpollinatorcount.com/resources/printable-tally-sheet/)

Wild Pollin			A DECK		
	Tally Sheet				
Email is optional but it enables us to cont	Email address:			rou can't name, please desc in the 'other' category).	ribe it here and tell us how many you saw
The location of your observation viodiversity data. If your postcode applies	n <u>Postcode is essential</u> so we can contribute useful records to multiple localities, please also specify your suburb/town	ords to national 'n.		s about your observations.	
Suburb or town	Postcode:				
_ocation/address: (optional)					elease give an abundance breakdown for ory not listed. Be as detailed as you can.
observation site. E.g. quantity of fle E.g. silver wattle: 30 x 30 cm window of fl			You can also note if y	ou saw evidence of pollinatio	n occurring.
This information helps us to build a pictur	re of the flowers that pollinator insects are visiting.	7	Would you like to re- reminders for future e	ceive news about the Wild	Pollinator Count, including the results ar t already on our email list)?
This information helps us to build a pictur If you aren't sure you may like to take a p Sightings For each of the categories of pollin	re of the flowers that pollinator insects are visiting.		reminders for future e	ceive news about the Wild i vents via email (if you are no No thanks	Pollinator Count, including the results ar a lready on our email list)?
This information helps us to build a pictur you arent sure you may like to take a p sightings for each of the categories of pollin collinator category SEES	re of the flowers that pollinator insects are visiting. ohoto or ask someone. nator insects below, please enter the number you	u observed.	reminders for future e	vents via email (if you are no	t already on our email list)?
This information helps us to build a pictur you aren't sure you may like to take a p <b>Sightings</b> for each of the categories of pollin <b>Pollinator category</b> <b>BEES</b> - European honey bees	re of the flowers that pollinator insects are visiting. ohoto or ask someone. nator insects below, please enter the number you	u observed.	reminders for future er Yes please Thank you! Please submit your ob	vents via email (if you are no No thanks servations via our online for	t already on our email list)? Already receiving n:
his information holes us to build a pictur you aren't sure you may like to take a p lightings or each of the categories of pollin 2011nator category EEES - European honey bees - Blue-banded bees	re of the flowers that pollinator insects are visiting. ohoto or ask someone. nator insects below, please enter the number you	u observed.	reminders for future er Yes please Thank you! Please submit your ob	vents via email (if you are no	t already on our email list)? Already receiving n:
This information holes us to kulid a pictur you aren't sure you may like to take a p sightings For each of the categories of pollin Pollinator category BEES - European honey bees - Blue-banded bees - Other bees	re of the flowers that pollinator insects are visiting. ohoto or ask someone. nator insects below, please enter the number you	u observed.	reminders for future er Yes please Thank you! Please submit your ot http://widpollinatorco.	vents via email (if you are no No thanks servations via our online forr nt.com/submit-observations/	t aiready on our email list)?
his information helps us to build a pictur you aren't sure you may like to take a p iightings collinator categories of pollin collinator category EES - European honey bees - Blue-banded bees - Other bees JEETLES	re of the flowers that pollinator insects are visiting. ohoto or ask someone. nator insects below, please enter the number you	u observed.	reminders for future er Ves please Thank you! Please submit your ot http://wildpolinatorcox You can share photos	ents via email (if you are no No thanks servations via our online for nt.com/submit-observations/ with us by email or by includ	t already on our email list)?
This information holes us to build a pictur you aren't sure you may like to take a p sightings For each of the categories of pollin Pollinator category BEES - European honey bees - Blue-banded bees - Other bees	re of the flowers that pollinator insects are visiting. ohoto or ask someone. nator insects below, please enter the number you	u observed.	reminders for future er Ves please Thank you! Please submit your ot http://wildpolinatorcox You can share photos	ents via email (if you are no No thanks servations via our online for nt.com/submit-observations/ with us by email or by includ ullinator counting community	t already on our email list)?
This information holes us to build a pictur you aren't sure you may like to take a p Sightings For each of the categories of pollin Pollinator category BEES - European honey bees - Blue-banded bees - Other bees BEETLES - Ladybird beetles - Other beetles	re of the flowers that pollinator insects are visiting. ohoto or ask someone. nator insects below, please enter the number you	u observed.	reminders for future er Yes please Thank you! Please submit your of http://widpolinatorcou You can share photos Or connect with the po twitter, facebook or i	ents via email (if you are no No thanks servations via our online forr nt com/submit-observations/ with us by email or by includ glinator counting community nstagram.	t already on our email list)? Already receiving n: ling a link in your online submission.
This information holes us to build a pictur you aren't sure you may like to take a p Sightings For each of the categories of pollin Pollinator category SEES - European honey bees - Blue-banded bees - Other bees BUETLES - Ladybird beetles - Other beetles SUTTERFLIES or MOTHS	re of the flowers that pollinator insects are visiting. ohoto or ask someone. nator insects below, please enter the number you	u observed.	reminders for future er Ves please Thank you! Please submit your ot http://wildpollinatorcox You can share photos Or connect with the po twitter, facebook or i We welcome feedback	ents via email (if you are no No thanks servations via our online forr nt com/submit-observations/ with us by email or by includ glinator counting community nstagram.	t already on our email list)?  Already receiving  Already receiving  n:  ling a link in your online submission. by using the <b>#O2Pollinators</b> hashtag on
This information holps us to build a pictur you aren't sure you may like to take a p Sightings For each of the categories of pollin Pollinator category BEES - European honey bees - Blue-banded bees - Other bees BEETLES BUTTERFLIES or MOTHS FLIES	re of the flowers that pollinator insects are visiting. ohoto or ask someone. nator insects below, please enter the number you	u observed.	reminders for future er Ves please Thank you! Please submit your ot http://wildpollinatorcox You can share photos Or connect with the po twitter, facebook or i We welcome feedback	ents via email (if you are no No thanks servations via our online forr nt com/submit-observations/ with us by email or by includ glinator counting community nstagram.	t already on our email list)?  Already receiving  Already receiving  ing a link in your online submission. by using the <b>#O2Pollinators</b> hashtag on
This information holps us to build a pictur you aren't sure you may like to take a p sightings or each of the categories of pollin Pollinator category BEES - European honey bees - Blue-banded bees - Blue-banded bees - Other beets BUTTERFLIES or MOTHS - Hoverflies - Other flies	re of the flowers that pollinator insects are visiting. ohoto or ask someone. nator insects below, please enter the number you	u observed.	reminders for future er Ves please Thank you! Please submit your ot http://wildpollinatorcox You can share photos Or connect with the po twitter, facebook or i We welcome feedback	ents via email (if you are no No thanks servations via our online forr nt com/submit-observations/ with us by email or by includ glinator counting community nstagram.	t already on our email list)?  Already receiving  Already receiving  n:  ling a link in your online submission. by using the <b>#O2Pollinators</b> hashtag on
This information holps us to build a pictur you aren't sure you may like to take a p Sightings For each of the categories of pollin Pollinator category BEES - European honey bees - Blue-banded bees - Other bees BEETLES BUTTERFLIES or MOTHS ELISE - Hoverflies - Other flies - Other flies - MASPS	re of the flowers that pollinator insects are visiting. ohoto or ask someone. nator insects below, please enter the number you	u observed.	reminders for future er Ves please Thank you! Please submit your ot http://wildpollinatorcox You can share photos Or connect with the po twitter, facebook or i We welcome feedback	ents via email (if you are no No thanks servations via our online forr nt com/submit-observations/ with us by email or by includ glinator counting community nstagram.	t already on our email list)?  Already receiving  Already receiving  n:  ling a link in your online submission. by using the <b>#O2Pollinators</b> hashtag on
This information holes us to build a pictur you aren't sure you may like to take a p Sightings For each of the categories of pollin Pollinator category BEES - European honey bees - Blue-banded bees - Other bees BEETLES - Ladybird beetles - Other beetles BUTTERFLIES or MOTHS FFLIES - Hoverflies - Other fies WASPS - European wasps	re of the flowers that pollinator insects are visiting, sholo or ask someone.  Add your tally or notes here  Add your tally or notes here	u observed.	reminders for future er Ves please Thank you! Please submit your ot http://wildpollinatorcox You can share photos Or connect with the po twitter, facebook or i We welcome feedback	ents via email (if you are no No thanks servations via our online forr nt com/submit-observations/ with us by email or by includ glinator counting community nstagram.	t already on our email list)?  Already receiving  Already receiving  n:  ling a link in your online submission. by using the <b>#O2Pollinators</b> hashtag on

**Figure 7: Photos of some of the pollinator species observed on the rooftop.** (photo credit: Matt McKay)



Flower Spider: Green and Yellow spider (Diaea evanida)



Dragonfly: Swamp Tiger-tail (Synthemis eustalacta)



Beetle: Crusader Bug *(Mictis profana)* 



Bee: Blue-banded Bee (Amegilla cingulate)



Wasp: Asian Paper Wasp Polistes chinensis



Bee: Leaf cutter resin Bee *Megachile x* 



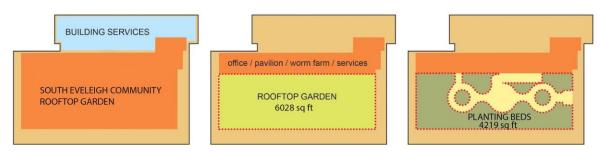
Spider: Jumping Spider (Opisthoncus x)

# Calculations

## Total area of planted rooftop garden:

Area of rooftop = 6028 sq ft Area of garden bed = 4219 sq ft Percentage of roof covered in garden bed =  $(4219/6028) \times 100 = 70\%$ 

# Figure 8: Diagram of rooftop garden planting area



Determine the increase in native planting species numbers since construction:

100 x (final - initial)/ initial

= 100 x (65-30)

=116% increase in native planting species from February 2019 to March 2021

Calculate the vegetation volume of the 56 grid point locations: See Appendix 1 for calculations

**Determine the vegetation volume (VvegHx) of the selected grid points for pollinator studies):** See Table 9

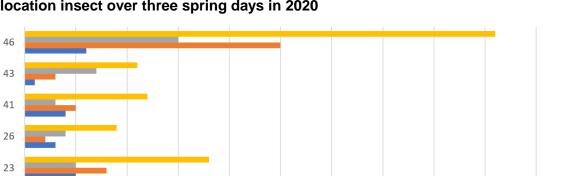
Grid Reference		Heig r of times e [Pn1Hx]			epted	Vegetation Volume of individual pollinator grid plots <u>VegHx</u> = ((ΣPn1Hx/ <u>PtHx</u> ) x <u>VsHx</u> )
	0.0- 0.2m	0.2- 0.5m	0.5- 1m	1-2m	>2m	VEHX [0.0-2.0]
1	xx	xx	xx	x	0	7/56 x (0.79 x 2) = 0.0197 x 100 = 1.98%
20	x	0	0	0	0	1/56 x (0.79 x 2) =0.0282 x 100 = 2.82%
23	x	x	0	0	0	2/56 x (0.79 x 2) =0.057 x100 = 5.69%
26	XXX	x	0	0	0	4/56 x (0.79 x 2) = 0.113 x 100 = 11.28%
41	XXXXX	XXX	x	0	0	8/56 x (0.79 x2) = 0.228 x 100 =22.57%
43	x	0	0	0	0	1/56 x (0.79 x 2) =0.0282 x 100 = 2.82%
46	XXXXXXX	XXXXXX	XXXXXX	xx	xx	19/56 x (0.79 x 2) = 0.536 x 100 = 53.6%

Table 9: Vegetation volume (VvegHx) of the selected grid points for pollinator studies

#### Calculate insect pollinator species richness for the selected grid points

total number individual species observed

Calculate the total number of pollinator species observed for each of the seven grid points: See Appendix 2 for calculations.



■ 02.10.2020

21.09.2020

07.09.2020

Figure 9: Total number of individual pollinator species (n) observed at each grid point location insect over three spring days in 2020

# Total number of individual pollinator species observed (n) = 131

#### Sources

Academic references on green roofs adding to urban biodiversity

- Threlfall, C.G., Walker, K., Williams, N.S.G., Hahs, A.K., Mata, L., Stork, N., Livesley, S.J., 2015. The conservation value of urban green space habitats for Australian native bee communities. *Biological Conservation* 187, 240–248. https://doi.org/10.1016/j.biocon.2015.05.003
- Threlfall, C.G., Mata, L., Mackie, J.A., Hahs, A.K., Stork, N.E., Williams, N.S.G., Livesley, S.J., 2017. *Increasing biodiversity in urban green spaces through simple vegetation interventions*. Journal of Applied Ecology 54, 1874–1883. <u>https://doi.org/10.1111/1365-2664.12876</u>
- Threlfall, Caragh G., Alessandro Ossola, Amy K. Hahs, Nicholas S. G. Williams, Lee Wilson, and Stephen J. Livesley. 'Variation in Vegetation Structure and Composition Across Urban Green Space Types'. *Frontiers In Ecology And Evolution* 4 (2016). Accessed doi:10.3389/fevo.2016.00066.
- Bulbert and Ginn, 2007 Quick Invertebrate Guide: An introduction to identifying Australian invertebrates' <u>https://media.australian.museum/media/dd/Uploads/Documents/9379/Quick+Invertebratestrate+Guide.4e16695.pdf</u>

#### Limitations:

The Wild Pollinator Count is an Australia citizen science program which runs during the specific dates of 12-19 April (Autumn) and 8-15 November (Spring). We were unable to undertake the wild pollinator count during the Autumn period because of COVID-19 restrictions. Due to the LAF submission deadline, we were unable to undertake counting during the Spring dates. We chose September and October to undertake the pollinator counts, because the weather was starting to warm up, our research partner had begun to observe pollinator activity in the garden, and it allowed us to meet our LAF deadline.

We did not have the expertise to identify individual pollinator species types. We were able to identify that the observed pollinators belonged to specific groups (i.e. bees, beetles, spiders). We provided short-hand descriptions of the species observed. This allowed us to identify and report a benefit of at least 13 individual species without expert opinion. With further understanding of pollinator species types, it is possible that the species types identified could be slightly higher.

We have elected not to provide the full plant species list because of our respect for Indigenous Knowledge sharing protocols. Our CSI partners have explained the importance of sharing Indigenous Knowledge orally, and over time as trust is built. Our partners encourage people seeking further knowledge about the rooftop garden to participate in Indigenous Knowledge workshops that support oral storytelling and knowledge sharing.  Diverted 5.16 tons of food waste, equivalent to the weight of 2.4 Grand Jeep Cherokees, from landfill within the first year of operation through collecting food waste from 3 local cafes. 7 on-site worm farm bins produced 89 gallons of liquid organic fertilizer for the rooftop garden (saving an estimated \$560 USD) and 2,778 lbs of solid organic fertilizer for other precinct gardens (saving an estimated \$300 USD) within the first year of operation.

#### **Background:**

We understood from early conversation with our research partner, Jiwah, that there was a circular waste system occurring between the compost generated from three cafes within the precinct, and the worm farm bins located on the rooftop.

#### Method:

We sought to undertake semi-structured interviews with our research partner and the three cafe owners within the South Eveleigh precinct to determine the amount of food waste collected, and subsequently processed in the worm farm bins (See Figures 9 and 10). Our research partner identified the cafes, and our research assistant identified the cafe managers to interview. Unfortunately, only one of the three cafe managers was available to be interviewed due to the reduced trading hours required during the COVID-19 pandemic.

We used the quantitative information supplied by the cafe owner and our research partner to determine the volume of waste and by-product processed during the first year of operation. We approached the cafe manager via email to set-up a 30-minute meeting on Microsoft TEAMS. The email included our human ethics approval code, Participant Information and Consent Form, and the list of questions. Some time lapsed before the cafe owner provided a response. On November 11 2020, the cafe manager provided a written response to the questions. The cafe manager's response confirmed that waste was weighed and taken to the rooftop garden worm bins three times a week by the kitchen staff. A total of 44 pounds of waste was supplied per week. (These are pre-COVID 19 figures.)

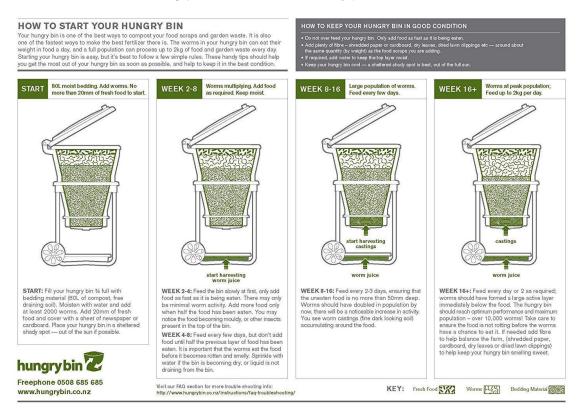
Our semi-structured interview regarding the food waste occurred with our research partner on June 19, 2020. Our research assistant documented this conversation and confirmed the figures provided in a follow-up email. Our research partner confirmed that three, 1.32 gallon buckets of food waste were received into the worm bins per day. This waste was the total cumulative waste from the three cafes across the precinct per day.

Our research partners explained that worm casting leachate, which is captured as a byproduct of the worm bin composting processes, can be reused as organic fertilizer within the rooftop and precinct gardens. Our research partners confirmed that each worm bin produced 2.11 gallons of liquid fertilizer every two months. Furthermore, for every 26.42 gal of food waste processed, 30%, or 7.93 gal is converted into worm castings. Worm castings can be used as organic fertilizer in and around garden beds to provide increased nutrients to the soil.

Prior to the COVID-19 pandemic, only seven of the ten worm bins were in operation. This suggests that there will be additional capacity of the rooftop garden to accept more organic food waste when food and beverage operations re-open within the South Eveleigh Precinct.

#### Figure 9: Diagrams of Hungry composting operations as used on the SECRG.

(Source: Worm Farms Hungry Bins: https://www.hungrybin.co.nz/)



# **Figure 10: Our research partner Clarence Slockee (Jiwah) checking the worm bins** (photo credit: Sara Padgett Kjaersgaard)



#### Calculations:

Food waste: Based on seven of the ten composting bins being used during the first year of operation. Three cafes provided a collective total of 3 x 1.32 gal buckets of organic waste collected per day.
 3 x 1.32 gal =3.96 gal

3 x 1.32 gal =3.96 gal
3.96 gal x 7 days = 27.72 gal per week
27.72 gal per week x 50 weeks per year (based on a shutdown period over Christmas) = 1,385 gal per year
1 gal = 8.34 lb

1,385 x 8.34 = 11,551 lb per year 112 lb = 0.05 ton therefore 11,551/112 x 0.05 = **5.16 tons annually** 

• Weight of car for comparison: 2019 Jeep Grand Cherokee Laredo 4 door is 4,875 lbs

112 lb = 0.05 ton therefore
4,875/112 x 0.05 = 2.18 tons
5.16 tons annually / 2.18 tons per Jeep Cherokee
= 2.36 Jeep Cherokees per year equivalent in weight

• Worm casting leachate: (2.11 gal of liquid fertilizer produced, per worm bin every 2 months)

2.11 gal x 7 operation worm bin= 14.77 gal every 2 months
14.77gal x 6 (12/2 months)
= 88.62 gallons per year
https://www.wormtech.com.au/activ8-biological-fertiliser/
(AUD2,200 for 1,000 L) equals USD1,676 USD for 264 gal [converted using Xe app on April 8 2021]
(88.62/264) x USD1,676
=USD562 savings annually in liquid fertilizer cost for the rooftop garden

• Worm casting leachate: 7.93 gal is converted into worm castings per bin every two months.

7.93 gal = 66.14 pounds
66.14 x 7 worm bins = 463 pounds every two months
463 x 6 = 2,778 pounds per year
https://www.scrapltd.com.au/product/scrap-bulk-worm-casting/
(AUD396 for 0.8 tonne) equals USD302 for 1764 pounds. [converted using Xe app on April 8 2021]
(2778/1764) x USD302
=USD476 savings annually in organic fertilizer cost for the garden beds in the broader South Eveleigh precinct.

# Sources:

- Car Weight: https://www.edmunds.com/jeep/grand-cherokee/2019/features-specs/
- Worm Farms Hungry Bins: <u>https://www.hungrybin.co.nz/</u>
- Cost of liquid fertilizer: <u>https://www.wormtech.com.au/activ8-biological-fertiliser/</u>
- Cost of compost fertilizer: <u>https://www.scrapltd.com.au/product/scrap-bulk-worm-casting/</u>

# Limitations:

Due to restrictions on local trade and businesses, the cafes in the South Eveleigh Precinct were not fully operational throughout 2020, making it difficult for the researchers to undertake all three semi-structured interviews with the cafe owners as planned. We were only able to confirm the quantitative data provided to us by the research partner and one cafe.

The worm bins were not yet operating at full capacity. The rooftop garden currently has ten worm bins, however only seven were fully operational during the first year of operation. This is because the South Eveleigh precinct is still in development, with new office buildings being constructed, and the total workforce capacity of the site not yet met. The results suggest that the rooftop garden has the potential to increase their capacity to convert organic food waste, once more people are working within the precinct and the cafes are in full operation.

# Social Benefits

- Promotes, celebrates, and shares Indigenous cultural knowledge and practices through a calendar of 192 cultural workshops, classes and social events with 4,069 in-person attendees during the first 9 months of operation.
- Supports community use and enjoyment, with 80% of 10 surveyed visitors reporting that they had visited the rooftop garden more than once, while 90% said they were impressed with the garden. 80% of visitors said they believe the South Eveleigh Community Rooftop Garden is an important place within the South Eveleigh Precinct.
- Improves understanding of Indigenous Knowledge, with 60% of 10 surveyed visitors reporting that their understanding of Indigenous Knowledge and Indigenous plant use had improved since visiting the garden. 70% of those respondents said their understanding of Indigenous relationships to self, others, and place had improved since visiting the garden.
- Positively communicates Indigenous cultural knowledge via social media, with 37% of Instagram posts from the first 9 months of operation being related to Indigenous Knowledge. Indigenous Knowledge posts received 60% of "likes" (4,266).

# Background:

We took a multi-method approach to assessing the social benefits of the SECRG to ensure biases from using a single method were overcome and to enhance the credibility of the study and rigor of the study. We found this to be of greater relevance in 2020, due to the limitations placed on us because of the COVID-19 pandemic. The multi-method approach included the triangulation of data from an online survey questionnaire, content social media analysis (Instagram) and a content analysis of events and workshops held at the rooftop garden.

# Method:

We wanted to determine how effective the rooftop garden was at communicating Indigenous Knowledge. In this study, we define 'Indigenous Knowledge' as the cumulative body of sophisticated practices and knowledge derived from sustained and extended periods of interaction with the natural environment. The interactions of these 'knowledges' as understandings, interpretations and meanings are fundamental to the cultural complex (language, classification, resource practices and spirituality) and world-view of Australian Indigenous people (Jones, et al. 2016, p.v).

**Online survey questionnaire**: Due to the COVID-19 related restrictions including physical distancing and the closure of the rooftop garden in February 2020, we created an online questionnaire that could be distributed through local businesses within the South Eveleigh precinct. We constructed the questionnaire using the closed-question method to determine the participants' responses to answers the research team had hypothesized. The closed-question method limits the number of responses participants can provide and therefore is most effective in providing precise, clearly identifiable and easily classified answers.

We used experience management software Qualtrics XM to format the survey questions. We decided on Qualtrics XM because our university had a license and the data is securely stored. Qualtrics XM is an easy platform to use and collecting survey data digitally was new to the research team.

We contacted the administration of the South Eveleigh Community Reference Group and the precinct developer to request distribution to potential participants. The survey was distributed in November 2020. At this stage, the rooftop garden had remained closed since February 2020, and office workers within the South Eveleigh Precinct were still 'working from home' because of the COVID-19 pandemic. We received 10 completed unique questionnaire responses. We used the Qualtrics XM reporting function to help tabulate the data. We determine this situation had a severe impact on our ability to reach a broader participant base for the survey.

**Social Media:** Methods in social media analysis are relatively new (Kranz 2020), however calculating the total number of 'likes' deduces user engagement by determining the number of times people have affirmed posts related to specific content. We chose Instagram as the social media platform to understand how the users engage with the rooftop garden because the platform is heavily focused on the use of an image to communicate designed spaces. Instagram is easy to use and is popular amongst a wide range of age groups.

We used the hashtag #yerrabingin to identify the social media content (see Figure 12) for analysis. Yerrabingin was used instead South Eveleigh Rooftop Garden, because up until April 1, 2020, the garden was trading under the business name Yerrabingin. We decided to include Instagram posts since the garden opened, as well as before the garden opened during the construction and promotion phase. We identified a total of 128 Instagram posts during this period. We tabulated the data of each post using Microsoft Excel, by recording the date of the post, the user handle (source), the primary content or feature in the image, the complete suite of hashtags associated with the image, total number of comments and total number of likes. Four recurring themes were identified from the Instagram content. These were;

- Social (food / social activities)
- Garden (garden and horticulture / green roof)
- Indigenous cultural Knowledge (Indigenous Knowledge sharing (food or plant specific)/ cultural workshops/ cultural interviews)
- Event (event promotion)

There were seven posts that did not align with any of the themes. We collated these into a miscellaneous category.

Figure 12: Screenshot of a page from the content analysis of Instagram posts with the hashtag #yerrabngin

u	Byensbegin	yenabingin	54/2019 larce	en / Socie	Sunset sky & garden	jembingn Rymologin furbateming Rinsolatin Bullintayibas	·	30	
20	#yerabeigin	käleemoaptures	5/4/2019 St	itural / osial / Jub arden	tiple photos of plants on ro	Understanding sources and the second	2	e	
21	Pyonabingin	kateenceptures	542019 Xillar	ut / Socia	Roottop garden	katempaptres Teacauge : the most had balance codes from the work induced with Germania and work (a source data work) and a work Automations & Automations in Automations in Automation (germanic) and Automatical Social Automaticals Automations & Automatical Automatical Automatical Automatical Automatical Automatical Automaticals	2	40	
22	Byenabingin	yenabingin	56/2019 arder	n / Cultur	Video fiyover of racitop	yendorgen Verstorgen table nochtig fam is the parket place for a meeting, event or function for mote information contact us alt yendorgen com au Ayenabingen Afundionanderente Areadingenses Areaves	4	12	
23	Byensbeign	heathen_black	5/10/2019 arder	n / Cultur-Ide	eo of Clavence & Yam Dask	Nethers_Lisks Clearence (bode excending some Date) Them or Varyange in my language, Doce a staple of Alongrant det, but addy due to graving and aproximal prector very raw these days. Although are maning a manacol due to the beneard for Auditation Name Book (Pyrnathigher Ruchstathering) 9	¢	2	
24	Byensbirgin	Jecodemediaaustralu	s 5/12/2019 uiture	al / Garchave	nce taking Rooflop tour gro	Biologenedata saturale Biologenedata saturale Biologenedata saturale biologenedata saturale biologenedata saturale FREEL (Biol Research and Statural Terrary) FREEL (Biol Research and Statural Terrary) Biol Staturale Biol Staturale	,	20	
25	#yenabingin	yenabingin	5/16/2019 uture	e / Garde	Pemacuture vorketop	vendorm. New Annual Reg vendorski vendorma beginning integensus menski viti ynar space. Tati ong ver Natine parts noar suited to our enettement, hey roet bluft to our bednensky Agenative Regenseulture Ryensteigen	٢	4	
25	Ryemabingin	petiti, phi	521/2019 iooan	( / Gardeifut	tiple photos of tour & pande	petit, pol Parlane money autorey av veh u inates gyventage Audesia's frat moto fam visat a grad burn of lash. Hopfuly its of attentia for energies with Kommuntgeweng gifupydrey Busitscher Ry energef Indigates Kutargatenerepäis Ryonyanowskad Realingations Britishanerow Rutargation Ralespessial-dapatte R	2	60	

**Event calendar:** Content analysis is an established method in the social-sciences and is of growing importance for landscape architecture (Raaphorst et al., 2020). Together with our research partner Clarence Slockee (Jiwah), we assessed the event schedule across the first year of operation from opening in April 2019 to the beginning of the COVID-19 pandemic in February 2020. We identified four types of events emerging from the event schedule; tours - short or private tours of the garden; workshops - Indigenous cultural Knowledge workshops or wellness events centered around knowledge of native food and drinks; education - education operators (group or solo; and community - local social events centered on volunteer engagement. We determined the number of attendees in accordance with one of the four event themes each month and tabulated this data (Table 10).

	Event type: tour	Number of people who attended	Event type: workshop	Number of people who attended	Event type: education	Number of people who attended	Event type: community	Number of people who attended
MAY 2019	8	130	3	40	2	25	2	40
JUNE 2019	7	110	0	0	2	30	4	55
JULY 2019	5	89	2	25	0	0	3	70
AUGUST 2019	15	350	16	260	2	45	3	70
SEPTEMBER 2019	7	145	22	455	0	0	3	65

OCTOBER 2019	4	100	21	415	1	25	5	115
NOVEMBER 2019	5	125	16	315	2	60	6	255
DECEMBER 2019	2	45	11	240	0	0	4	100
JANUARY 2020	2	50	5	100	0	0	2	120
TOTALS	55	1,144	96	1,850	9	185	32	890
Source: tabulated data supplied	by Clarence Slo	ockee (Jiwał	n)					

Event type segmentation:

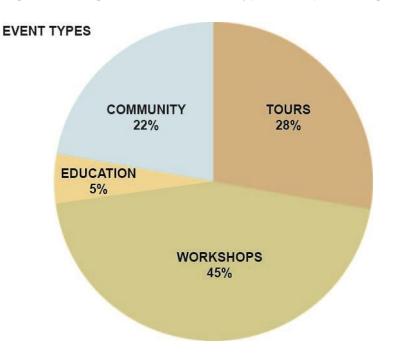
TOUR = lunchtime garden tours/ private tours

WORKSHOP = cultural (weaving, native permaculture, foraging, dance)/ Wayapa wellness/ food & drink

EDUCATION = educational organisation / private

COMMUNITY = local / open day/ volunteer day / social

# Table 10: Segmentation of event types and attendance numbers during the first nine months from May 2019 to January 2020.



#### Figure 13: Segmentation of event types as a percentage

#### **Calculations:**

#### **Online survey questionnaire**

- Eight out of 10, or 80% of respondents said they had visited the rooftop garden more than once
- Six out of 10 respondents said their office does not overlook the rooftop. Two of 10, or 20% said their office overlooks the garden and they enjoyed watching the changes in the garden from their window.
- Six out of 16, or 37.5% of participant attendance was for a rooftop garden tour.
- Eight out 10, or 80% of respondents said they believe South Eveleigh Community Rooftop Garden is an important place within the South Eveleigh Precinct and nine out of 10 or 90% were impressed with the garden after visiting.
- Six out of 10, or 60% of participants said their understanding of Indigenous

Knowledge has improved since visiting the garden.

# Event calendar

- Total number of events = 55 + 96 + 9 + 32 = 192
- Total attendance numbers = 1,144 + 1,850 + 185 + 890 =4,069

# Instagram

- Search term "#yerrabingin" (from Feb 19 to April 2020)
- Tabulate 128 posts in Microsoft Excel: 376 comments / 8,722 likes
- Tabulate post numbers and impressions based on thematic:
  - **Social** (food / social activities) 30 posts, 1,854 likes.
    - Convert to %: 1,854/7,111 x 100 = 26.1%
  - Garden (garden and horticulture / green roof) 15 posts, 610 likes
     Convert to %: 610/7,111 x 100 = 8.6%
  - Indigenous cultural Knowledge (Indigenous Knowledge shared orally (yarning), (food or plant specific)/ cultural workshops/ cultural interviews) 48 posts, 4266 likes
    - Convert to %: 4266/7,111 x 100 = 60%
  - Event (event promotion) 28 posts, 1661 likes
    - Convert to %: 1611/7,111 x 100 = 22.6%
  - Miscellaneous. 7 posts, 381 likes
    - Convert to a %: 381/7,111 x 100 = 5.4%

# Sources:

- Instagram results Search 1 <u>https://drive.google.com/file/d/1U\_uPrjjnsknbjCtG8Rbz6MxB1yRjBTE5/view?usp=sharing</u>
- www.instagram.com
- Yerrabingin event attendance records provided by Clarence Slockee (Jiwah)
- Highfield, T., Leaver, T., 2014. A methodology for mapping Instagram hashtags. FM. <u>https://doi.org/10.5210/fm.v20i1.5563</u>
- Raaphorst, K.M.C, Roeleveld, Gerda, Duchhart, I, Knaap, van der, W.G.M, and Brink, van den, A. 'Reading Landscape Design Representations as an Interplay of Validity, Readability and Interactivity: a Framework for Visual Content Analysis'. *Visual Communication (London, England)* 19, no. 2 (2020): 163–97. Accessed doi:10.1177/1470357218779103.
- Social Media Measuement <<u>https://www.instituteforpr.org/wp-content/uploads/Social-Media-Measurement-Paper-Jeffrey-6-4-13.pdf</u>>
- Jones et al 2016 "Re-casting terra nullius blindness: empowering Indigenous protocols and knowledge in Australian university built environment education" <http://dro.deakin.edu.au/eserv/DU:30102228/jones-recastingterra-2016.pdf>

# Limitations:

• We were unable to conduct surveys as planned due to Covid-19 restrictions and

limited timeframe. This led to low response rates for the online survey.

- Some of the record-keeping related to event type or participation numbers was inconsistent. As a result we were unable to calculate the revenue associated with each type.
- It is difficult to segment the events into separate parts, as our research partner notes, some of the events might have addressed two types of events (i.e. education and workshop). Together with the research partners, we made the decision to assign each event to a category that best aligned it with one of the themes.
- The dissolution of the partnership between the Yerrabingin business Directors occurred in early 2020. At this time events ceased. This accounts for no event data being reported from February until April, when the dissolution was formalized.
- In the social media analysis we were not able to account for duplications; for example, of similar entries posted by different users, or on alternate days.
- Provides a variety of learning opportunities and experiences related to Indigenous Knowledge, with 10 external educational program providers and 185 visitors from educational institutions visiting in the first 9 months of operation.

**Method:** Our research partner was able to extract the event information and attendance records since the rooftop garden's opening and compile these into a Microsoft Excel worksheet. Together with our research partner, we segmented the event information into similar types.

One of the types identified was educational experiences. Education experiences were undertaken by a range of education providers including universities, local schools, Indigenous specific education providers and state government departments. Our research partner was able to identify a range of education experiences undertaken on the rooftop. These education experiences ranged from interviews and tours, to specific Indigenous Knowledge education programs, mentoring programs, cultural workshops and native permaculture demonstrations.

Ten educational providers were differentiated from the event and attendance information. These educational providers are listed below:

- University of Sydney
- UTS (Jumbunna)
- NASCA Students (Secondary) National Aboriginal Sporting Chance Academy
- Living Future Institute Australia
- Tranby College (Aboriginal Tertiary College)
- UNSW
- NSW Dept of Education
- Lime Network (Indigenous Medical Education)
- Alexandria Park Community School (Local school)
- Tribal Warrior Aboriginal Corporation

# **Calculations:**

• Calculate number (n) of educational events and (y) type (x) participants per type and (z) educational providers

- Number of educational events (n = 9)
- Number of participants (x = 185)
- Types of events (y = 5)
- Educational providers (z = 10)

# Sources:

- Number of visitors and participants in cultural activities, workshops and events excel spreadsheet supplied by our research partner Clarence Slockee.
- Personal communication. Research Assistant Lisa Thomson and Clarence Slockee, South Eveleigh Community Rooftop Garden, Redfern. 17 June 2020.
- Number of visitors and participants in cultural activities, workshops and events excel spreadsheet supplied by our research partner Clarence Slockee.

# Limitations:

- Our research partner understood the event document was incomplete, and that it was possible that some educational providers were not accounted for.
- COVID-19 restrictions hampered the research team's access to the rooftop and halted the programming that generated additional data on the social benefits of the SECRG is delivering—to visitors and office workers in surrounding buildings of the precinct.

# **Economic Benefits**

• Provides employment and training opportunities for Aboriginal and Torres Strait Islander People. The rooftop garden's installation created 16 hours of work over 2 days for 4 people. Since its second year of operation, the rooftop garden has offered 16 hours per week of ongoing employment for an Aboriginal person trained in horticulture, maintenance, and operations at a salary of \$11,467 USD per year.

**Method:** Our research partner provided an early indication that employment opportunities were generated from the construction of the rooftop garden. We undertook several in-person conversations with our research partner to understand the extent of involvement and the limitations. For example, some of the employment that continued post construction was related to the landscape maintenance of the broader South Eveleigh precinct, as well as the rooftop garden. Because we were unable to differentiate and separate the post-construction employment, it was agreed to only report the benefit for the period of construction of the rooftop garden.

From April 2020, a horticulturalist was hired for two days a week to work solely on the rooftop garden, as confirmed by our research partner. This allowed us to report the economic benefit as an ongoing benefit for the second year of operation.

# **Calculations:**

• Number of days of construction x 8 hour (average working day) x number of people

employed during installation period of the rooftop farm.

- Annual salary AUD15,000 pa
  - Convert to USD (15,000 x 0.764)
  - USD11,467 per annum

#### Sources:

- Employment records and salary figures supplied by Jiwah and sighted by the research team.
- Personal communication. Lisa Thomson and Clarence Slockee, South Eveleigh Community Rooftop Garden, Redfern. 17 June 2020.
- Personal communication. Sara Padgett Kjaersgaard and Clarence Slockee, South Eveleigh Community Rooftop Garden, Redfern. 2 March 2021 and 14 April 2021

#### Limitations:

• Installation period relates only to the hours for the planting of the garden, not for the preparation, construction and installation of the rooftop's sub-structure which was carried out by a separate contractor (Junglefly).

# **Cost Comparison**

\$26,624 USD is budgeted by the developer for annual maintenance, and this figure is subsidised by income from workshops, events and tours on the rooftop. The original budget for a conventional (not native) rooftop community garden was estimated at \$140,730 USD in annual maintenance costs. The South Eveleigh Community Rooftop Garden represents a savings of \$140,730 USD annually or 84% in maintenance costs compared to the proposed budget for a conventional rooftop green roof garden which would not have been able to contribute to its own upkeep costs.

**Background**: The green roof at South Eveleigh was always planned to be a conventional community garden (not native) with workshops and market produce available to local workers and residents, however the original proposal included an annual fee of USD167,354 to the developer for management and maintenance. This led the developer to look for more cost-efficient solutions and discussions of the social and cultural benefits of creating a native edible farm with the new Indigneous company who were already commissioned to design a cultural garden within the precinct, with the added benefits of social sustainability by employing and training young Aboriginal people.

A more cost-efficient solution resulted in the development of a cost-neutral business management model, where income from workshops, events and tours covered the employment and training of permanent and casual staff. This business management model greatly reduced maintenance fees down to USD26, 624. The Australian native plants also have much less intensive horticultural requirements than other typical green roof species, typically growing on shallow, infertile soils with no additional irrigation requirements, so they adapt well to the harsh green roof environment.

# Method:

In conversations with our research partner and the developer, we were able to identify the cost of the original proposal for the rooftop and the cost of the actual rooftop installation and plants. The original proposal was for a generic green roof, which included native and non-native plant types and was budgeted to include an annual management and maintenance fee of USD167,354.

A significant difference between these two figures is the cost of maintenance, planned for in the original proposal, and the built proposal. The original proposal was for a conventional green roof, which included native and non-native plant types. We compared the cost for the construction and maintenance of the original proposal with those costs incurred by the developer for the first year of operation of the garden.

- Compare the initial alternative proposal's charges for maintenance with the actual costs to Mirvac (the developer) in the first 12 months of operation.
- Compare income/ revenue to costs across the first 12 months of operation.
- The developer provided an indicative cost for the rooftop

#### **Calculations:**

#### **Built Rooftop Garden**

The cost of the rooftop garden was AUD185, 000 plus a goods and services tax of 10% of the project's value.

Total cost in Australian Dollars including GST = AUD203,500 Convert to US Dollars (multiply by 0.7607. Figure derived from XE App on April 12 2021) 203,500 x 0.7607 = USD155,000 **Cost of building the rooftop garden = USD155,000** Cost of plants = AUD12,101 Convert to US Dollars (multiply by 0.7607. Figure derived from XE App on April 12 2021) 10,200 x 0.7607 = USD9,205 **Cost of native plants = USD9,205** 

Total cost of built rooftop garden including native plants = 155,000 + 7,759 **Total cost of built rooftop garden = USD164,205** (rounded to the nearest thousand)

 Calculate the cost per sq foot of the rooftop garden excluding plants 155,000 divided by 6028 sq feet
 Cost per sq foot = USD26 (rounded to the nearest dollar)

#### Annual maintenance cost

AUD35,000 converted to USD. 35,000 x 0.7607 = USD26, 624 (rounded to the nearest dollar) Annual maintenance cost = USD26,624 Annual maintenance cost of original proposal AUD220,000 convert to USD 220,000 x 0.7607 = USD167,354

Savings in maintenance cost from original proposal to built proposal USD167,354 - USD26,624 = USD140,730

#### Percentage of cost savings

140,730 / 167,354 x 100 = 84% increase in savings

## Limitations:

- Due to commercial in-confidence restrictions, we were provided with an estimate of original costs from the developer, and an estimate (range) of costs from the subconsultant who constructed the rooftop garden. While these figures are not specific, they do provide a range of costs that may be incurred for a similar green roof development, of similar size and scale, within the Sydney area.
- Due to the specificity of Australian native flora and vegetation communities, the rooftop garden cost is unlikely to be replicable to areas outside of Australia, or outside of the south-east Australian bioregion.
- The COVID-19 pandemic resulted in the stoppage of all events, workshops and public access from March 2020.
- Largest source of income from hire of space AUD3,500 per event.

# Appendix 1

Full calculations related to Species Richness

Tables 1 to 8: Vegetation volume (flora abundance) for each transect and their associated grid points on the rooftop garden

Grid Reference	Height variable of vegetation							
	0.0- 0.66 ft	0.66- 1.64 ft	1.64 – 3.28 ft	3.28 - 6.56 ft	> 6.56 ft			
1	хх	хх	хх	x	0			
2	0	0	0	0	0			
3	0	0	0	0	0			
4	x	х	x	х	0			
5	х	х	x	х	0			
6	x	0	0	0	0			
7	х	0	0	0	0			
Number of times vegetation intercepted the pole [Pn1Hx]	6	4	4	3	0			

x = number of species touching the pole for the specified height variable

Table 1: Transect: Orange – grid points 1 to 7

Grid Reference	Height variable of vegetation							
	0.0- 0.66 ft	0.66- 1.64 ft	1.64 – 3.28 ft	3.28 - 6.56 ft	> 6.56 ft			
15	хх	хх	x	0	0			
16	0	0	0	0	0			
17	хх	хх	хх	х	0			
18	хх	хх	хх	xx	х			
19	0	0	0	0	0			
20	х	0	0	0	0			
21	х	х	x	0	0			
Number of times vegetation intercepted the pole [Pn1Hx]	8	7	6	3	1			

Table 3: Transect: Purple – grid points 15 to 21

Grid Reference	Height variable of vegetation							
	0.0- 0.66 ft	0.66- 1.64 ft	1.64 – 3.28 ft	3.28 - 6.56 ft	> 6.56 ft			
8	х	0	0	0	0			
9	х	0	0	0	0			
10	х	0	0	0	0			
11	х	х	х	0	0			
12	х	0	0	0	0			
13	х	x	0	0	0			
14	0	0	0	0				
Number of times vegetation intercepted the pole [Pn1Hx]	6	2	1	0	0			

x = number of species touching the pole for the specified height variable

Table 2: Transect: Red – grid points 8 to 14

Grid Reference	Height variable of vegetation							
	0.0- 0.66 ft	0.66- 1.64 ft	1.64 – 3.28 ft	3.28 - 6.56 ft	> 6.56 ft			
22	хх	xx	×	0	0			
23	х	x	0	0	0			
24	хх	0	0	0	0			
25	хх	x	x	0	0			
26	ххх	x	0	0	0			
27	ххх	x	x	0	0			
28	x	x	x	0	0			
Number of times vegetation intercepted the pole [Pn1Hx]	14	7	4	0	0			

Table 4: Transect: Blue – grid points 22 to 28

Grid Reference	Height variable of vegetation							
	0.0- 0.66 ft	0.66- 1.64 ft	1.64 – 3.28 ft	3.28 - 6.56 ft	> 6.56 ft			
29	хх	хх	x	0	0			
30	0	0	0	0	0			
31	0	0	0	0	0			
32	0	0	0	0	0			
33	0	0	0	0	0			
34	XXX	x	x	0	0			
35	хх	хх	хх	x	0			
Number of times vegetation intercepted the pole [Pn1Hx]	7	5	4	1	0			

Table 5: Transect: Green – grid points 29 to 35

Grid Reference	Height variable of vegetation						
	0.0- 0.66 ft	0.66- 1.64 ft	1.64 – 3.28 ft	3.28 - 6.56 ft	> 6.56 ft		
43	x	0	0	0	0		
44	0	0	0	0	0		
45	хххх	XXXX	XXXX	xx	хх		
46	XXXXXX	XXXXX	XXXXXX	xx	хх		
47	0	0	0	0	0		
48	XXX	x	x	0	0		
49	хх	хх	хх	0	0		
Number of times vegetation intercepted the pole [Pn1Hx]	19	12	12	4	4		

Table 7: Transect: Orange – grid points 43 to 49

Grid Reference	Height variable of vegetation							
	0.0- 0.66 ft	0.66- 1.64 ft	1.64 – 3.28 ft	3.28 - 6.56 ft	> 6.56 ft			
36	0	0	0	0	0			
37	хх	х	0	0	0			
38	хх	хх	x	x	0			
39	хх	0	0	0	0			
40	x	0	0	0	0			
41	XXXXX	xxx	x	0	0			
42	х	х	х	0	0			
Number of times vegetation intercepted the pole [Pn1Hx]	12	7	3	1	0			

Table 6: Transect: Yellow - grid points 36 to 42

Grid Reference	Height variable of vegetation					
	0.0- 0.66 ft	0.66- 1.64 ft	1.64 – 3.28 ft	3.28 - 6.56 ft	> 6.56 ft	
50	x	0	0	0	0	
51	хх	хх	хх	0	0	
52	0	0	0	0	0	
53	0	0	0	0	0	
54	хх	хх	0	0	0	
55	хх	x	x	0	0	
56	хх	x	x	0	0	
Number of times vegetation intercepted the pole [Pn1Hx]	9	6	4	0	0	

Table 8: Transect: Red – grid points 50 to 56

Determine the total variable height of vegetation volume across the rooftop

We used the formula identified in Threlfall et al. (2015, p.243) to undertake the calculations. We used the original formula in its metric format to work through the calculations.

VvegHx = ((Pn1Hx/PtHx) x VsHx)

- Where Vs = A=πr2=π·0.52≈0.7854 (the area in sq m of each grid plot surveyed)
- Where Hx is the height range for each category
- Where PtHx is the total number of pole points surveyed. PtHx = 56

Pn1Hx for each height interval

0.0-0.66 ft (0.0-0.2m) [Pn1Hx] = 6 + 6 + 8 + 14 + 7 + 12 + 19 + 9 = 81

0.66-1.64 ft (0.2-0.5m) [Pn1Hx] =4 + 2 + 7 + 7 + 5 + 7 + 12 + 6 = 50

1.64-3.28 ft (0.5-1.0m) [Pn1Hx] = 4 + 1 + 6 + 4 + 4 + 3 + 12 + 4 = 38

3.28-6.56 ft (1.0-2.0m) [Pn1Hx] = 3 + 0 + 3 + 0 + 1 + 1 + 4 + 0 = 12

6.56 ft < (2.0m<) [Pn1Hx] = 0 + 0 + 1 + 0 + 0 + 4 + 0 = 5

Vegetation density (VvegHx) for each height variable across the whole rooftop

Vveg Hx 0.0-0.66 ft [0.0-0.2] = 81/56 x (0.79 x 0.2) Vveg Hx 0.0-0.66 ft [0.0-0.2] = 0.228 0.228 x 100 = 22.8%

Vveg Hx 0.66-1.64 ft [0.2-0.5] = 50/56 x (0.79 x 0.3) Vveg Hx 0.66-1.64 ft [0.2-0.5] = 0.212 0.212x 100 = 21.2%

Vveg Hx 1.64-3.28 ft [0.5-1.0] = 38/56 x (0.79 x 0.5) Vveg Hx 1.64-3.28 ft [0.5-1.0] = 0.268 0.268 X 100 = 26.8%

Vveg Hx 3.28-6.56 ft [1.0-2.0] = 12/56 x (0.79 x 1) Vveg Hx 3.28-6.56 ft [1.0-2.0] = 0.169 0.169 X 100 = 16.9%

Vveg Hx 6.56 ft < [<2m] =  $5/56 \times (0.79 \times X)$  (X is infinite) Vveg Hx 6.56 ft < [<2m] = 0.07 $0.07 \times 100 = 7.0\%$ 

## Appendix 2: Survey questions

# **Default Report**

Landscape Architecture Foundation -Case Study Investigation: South Eveleigh Community Rooftop Garden April 22, 2021 7:50 PM MDT

Q1 - PISCF template online survey South Eveleigh Community Rooftop Garden Please read the Online Participant Information Statement (PISCF) at the link above. If you decide to take part in the research study, we will ask you to complete an online survey. The questionnaire will ask you questions about your experience of the South Eveleigh Community Rooftop Garden (previously Yerrabingin) project through visiting the project site. It should take approximately 10 minutes to complete. Inclusion/Exclusion Criteria Before you decide to participate in this research study, we need to ensure that it is ok for you to take part. The research study is looking recruit people who meet the following criteria: 1) Are 18 years of age By Selecting Agree below. You agree to the terms outlined in the PISCF

I AGREE, start questionnaire

I DO NOT consent, EXIT questionnaire

0 2 4 6 8 10 12 14

PISCF template online survey South Eveleigh Community Rooftop

Garden Please read the Online Participant Information Statement (PISCF) at the link above. If you decide to take part in the research study, we will ask you to complete an online survey. The questionnaire will ask you questions about your experience of the

South Eveleigh Community Rooftop Garden (previously Yerrabingin) 1 project through visiting the project site. It should take approximately 10 minutes to complete. Inclusion/Exclusion Criteria Before you decide to participate in this research study, we need to ensure that it is ok for you to take part. The research study is looking recruit people who meet the following criteria: 1) Are 18 years of age By Selecting Agree below. You agree to the terms outlined in the PISCF

1.00 1.00 1.00 0.00 0.00 13

# Field Choice Count 1 I AGREE, start questionnaire 100.00% 13 2 I DO NOT consent, EXIT questionnaire 0.00% 0

13

Showing rows 1 - 3 of 3 Q2 - How often have visited the South Eveleigh Community Rooftop

Garden (previously Yerrabingin Rooftop Farm) since it opened in April

219?0

1

 Never

 Once

 A couple of times

 About once a month

 Itry and visit once a week

 Once

 Mow often have visited the South Eveleigh Community Rooftop

 How often have visited the South Eveleigh Community Rooftop

 Garden (previously Yerrabingin Rooftop Farm) since it opened in April 219?0

1.00 3.00 2.70 0.64 0.41 10

1 Never 10.00% 1 2 Once 10.00% 1 3 A couple of times 80.00% 8 4 About once a month 0.00% 0 5 I try and visit once a week

0.00% **0** 

#### Showing rows 1 - 6 of 6

# Q3 - Which phrase most closely describes your attitude to having a view

over looking the green roof? (Choose any or all that apply)

My office does not overlook the rooftop garden I'm not interested, rarely even look at it I's just a nice a view but I don't pay much attention Looking at the rooftop garden helps me cope with my work I love watching the changes in the garden has sparked a ninterest to further my understanding and knowledge of Aboriginal culture

0 0.5 1 1.5 2 2.5 3 3.5 4 4.5 5 5.5 6 6.5

1 My office does not overlook the rooftop garden 60.00% 6 2 I'm not interested, rarely even look at it 0.00% 0 3 It's just a nice a view but I don't pay much attention 10.00% 1 4 Looking at the rooftop garden helps me cope with my work 0.00% 0 5 I love watching the changes in the garden and the activities going on 20.00% 2 6 Observing the roof garden has sparked an interest to further my understanding and knowledge of Aboriginal culture 10.00% 1

10

10

Showing rows 1 - 7 of 7

# Q4 - When I visited the South Eveleigh Community Rooftop Garden it was for (choose those that apply)

Rooftop garden tour	
Cultural workshop	
Music performance	
Cocktail making class	
Warapa class	
Private function (social / business)	
Educational excursion	
Charity event	
Community event	
Doing something else in the area so just dropped in	
Have read / heard about it so curious to see	
A friend or colleague recommended I come	
Other	
	0 0.5 1 1.5 2 2.5 3 3.5 4 4.5 5 5.5 6 6.5

1 Rooftop garden tour 37.50% 6 2 Cultural workshop 12.50% 2 3 Music performance 0.00% 0 4 Cocktail making class 0.00%

0

5 Warapa class 0.00% 0 6 Private function (social / business) 12.50% 2 7 Educational excursion 6.25% 1 8 Charity event 6.25%

1 9 Community event 0.00% 0

10 Doing something else in the area so just dropped in 0.00% 0 11 Have read / heard about it so curious to see 12.50% 2 12 A

friend or colleague recommended I come 0.00% 0 13 Other 12.50% 2

# Showing rows 1 - 14 of 14 Q5 - South Eveleigh Community Rooftop Garden is an important place

# within the South Eveleigh Precinct

Strongly disagree	
Somewhat disagree	
Neither agree nor disagree	
Somewhat agree	
Strongly agree	
	0 0.5 1 1.5 2 2.5 3 3.5 4 4.5 5 5.5 6 6.5
₁South Eveleigh C	ommunity Rooftop Garden is an important place within the South Eveleigh Precinct 2.00 5.00 4.30 1.00 1.01 10
1 Strongly disagre 2 5 Strongly agree	e 0.00% 0 2 Somewhat disagree 10.00% 1 3 Neither agree nor disagree 10.00% 1 4 Somewhat agree 20.00% 60.00% 6
	10
Q6 - I am ir	Showing rows 1 - 6 of 6 npressed by the South Eveleigh Community Rooftop Garden

Strongly disagree

16

Somewhat disagree		
Neither agree nor disagree		
Somewhat agree		
Strongly agree		
		0 1 2 3 4 5 6 7
₁I am impressed I	by the South Eveleigh Community Rooftop	<sub>Garden</sub> 3.00 5.00 4.60 0.66 0.44 10
1 Strongly disagre	e 0.00% 0 2 Somewhat disagree 0.00% 0 3 Neither ag	ree nor disagree 10.00% 1 4 Somewhat agree 20.00%
2 5 Strongly agree	70.00% <b>7</b>	
		10
	Showing rows 1 - 6 c	of 6

Q7 - If/when I visit the South Eveleigh Community Rooftop Garden I do

so primarily for (select as many of those that apply)

Social activity	
Respite	
Educational	
Horticulture/Permacultu re	
Environmental	
Sustainable gardening practices	
Cultural heritage	
Indigenous knowledge	
mposting/Worm farming	

Health and wellbeing Native food produce Aesthetic appreciation Other reasons 0 0.5 1 1.5 2 2.5 3 3.5 4 4.5 5 5.5 1 Social activity 8.33% 3 2 Respite 5.56% 2 3 Educational 11.11% 4 4 Horticulture/Permaculture 8.33% 3 5 Environmental 2.78% 1 6 Sustainable gardening practices 8.33% 3 7 Cultural heritage 8.33% 3 8 Indigenous knowledge 11.11% 4 9 Composting/Worm farming 0.00% 0 10 Health and wellbeing 8.33% 3 11 Native food produce 8.33% 3 12 Aesthetic appreciation 13.89% 5 13 Other reasons 5.56% 2

36

# Showing rows 1 - 14 of 14 Q8 - The following features of the South Eveleigh Community Rooftop

# Garden appeal to me



Netwe produce / Catering with native produce // Views / aspect ammunity connections 1 Physical layout / aesthetic design 13.33% 6 2 The people – staff / hosts 8.89% 4 3 Iron 'tree' trellises 2.22% 1 4 Seating circle with decorative iron details 6.67% 3 5 Fire pit 6.67% 3 6 Circular garden bed forms 8.89% 4 7 Native plants 17.78% 8 8 Permaculture 6.67% 3 9 Native produce / botanicais 8.89% 4 10 Catering with native produce 4.44% 2 11 Views / aspect 4.44% 2 12 Community connections 11.11% 5 Showing rows 1 - 13 of 13 Q9 - My understanding of Indigenous Knowledge has improved since

visiting the South Eveleigh Community Rooftop Garden.

Strongly disagree			
Somewhat disagree			
Neither agree nor disagree			
Somewhat agree			
Strongly agree			
			0 0.5 1 1.5 2 2.5 3 3.5 4

1 My understanding of Indigenous Knowledge has improved since visiting the South Eveleigh Community Rooftop Garden, 3.00 5.00 3.90 0.83 0.69 10 1 Strongly disagree 0.00% 0 2 Somewhat disagree 0.00% 0 3 Neither agree nor disagree 40.00% 4 4 Somewhat agree 30.00%

3 5 Strongly agree 30.00% 3

# Showing rows 1 - 6 of 6 Q10 - My understanding of Indigenous use of plants has improved

since visiting the South Eveleigh Community Rooftop Garden.

Strongly disagree
Somewhat disagree
Neither agree nor disagree
Somewhat agree
Strongly agree
0 0.5 1 1.5 2 2.5 3 3.5 4 4.5 5 5.5
1 My understanding of Indigenous use of plants has improved since visiting the South Eveleigh Community Roottop Garden. 3.00 5.00 4.10 0.94 0.89 10
1 Strongly disagree 0.00% 0 2 Somewhat disagree 0.00% 0 3 Neither agree nor disagree 40.00% 4 4 Somewhat agree 10.00%
1 5 Strongly agree 50.00% 5
10
10
Showing rows 1 - 6 of 6 Q11 - My understanding of Indigenous relationships (to self, others
and place) has improved since visiting the South Eveleigh
Community Rooftop Garden.

10

Strongly disagree Somewhat disagree Neither agree nor disagree Somewhat agree Strongly agree 0 0.5 1 1.5 2 2.5 3 3.5 4 My understanding of Indigenous relationships (to self, others and 1 place) has improved since visiting the South Eveleigh Community Rooftop Garden. 3.00 5.00 4.00 0.77 0.60 10 1 Strongly disagree 0.00% 0 2 Somewhat disagree 0.00% 0 3 Neither agree nor disagree 30.00% 3 4 Somewhat agree 40.00% 4 5 Strongly agree 30.00% 3 10

Showing rows 1 - 6 of 6 Q12 - My understanding of Indigenous storytelling has improved since

# visiting the South Eveleigh Community Rooftop Garden

Strongly disagree	
Somewhat disagree	
Neither agree nor disagree	
Somewhat agree	
Strongly agree	
	0 0.5 1 1.5 2 2.5 3 3.5 4

1 My understanding of Indigenous storytelling has improved since

visiting the South Eveleigh Community Rooftop Garden  $3.00\ 5.00\ 3.80\ 0.75\ 0.56\ 10$ 

1 Strongly disagree 0.00% 0 2 Somewhat disagree 0.00% 0 3 Neither agree nor disagree 40.00% 4 4 Somewhat agree 40.00%

4 5 Strongly agree 20.00% 2

10

Showing rows 1 - 6 of 6

**End of Report**